## 2010-2011 GMT Reports for District (or Undistricted) District 305 N2

0 -40

-80

-120

-160 -200

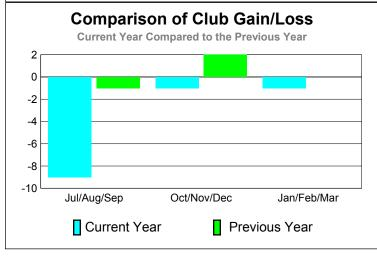
Jul/Aug/Sep

Current Year

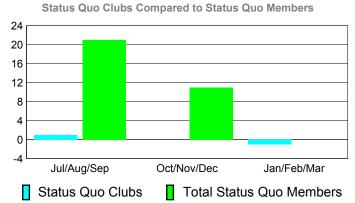


		<u>Club</u> <b>201</b>		<u>Clubs</u> 2009-2010	
Month	New Club <u>Goal</u>	Actual New <u>Clubs</u>	Actual Dropped <u>Clubs</u>	Gain/ Loss of <u>Clubs</u>	Gain/ Loss of <u>Clubs</u>
Jul/Aug/Sep	2	1	-10	-9	-1
Oct/Nov/Dec	2	0	-1	-1	2
Jan/Feb/Mar	1	0	-1	-1	0
Totals	5	1	-12	-11	1

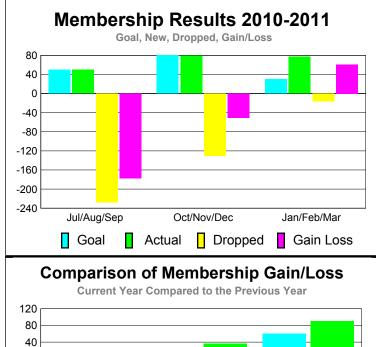
# Club Results 2010-2011 Goal, New, Dropped, Gain/Loss 2 0 -2 -4 -6 -8 -10 Jul/Aug/Sep Oct/Nov/Dec Jan/Feb/Mar Goal Actual Dropped Gain Loss



## YTD Status Quo Clubs 2010-2011



	<u>N</u>	Member	<u>Membership</u>					
		201	2009-2010					
	Net	Actual	Actual	Gain/	Gain/			
	Memb	New	Dropped	Loss of	Loss of			
Month	<u>Goal</u>	<u>Memb</u>	<u>Memb</u>	<u>Memb</u>	<u>Memb</u>			
Jul/Aug/Sep	50	50	-228	-178	-81			
Oct/Nov/Dec	80	79	-130	-51	37			
Jan/Feb/Mar	30	77	-16	61	90			
Totals	160	206	-374	-168	46			



# **Gender Comparison 2010-2011**

Oct/Nov/Dec

Jan/Feb/Mar

Previous Year

